

Consumo de hierbas y toxicidad hepática


Raúl J Andrade, MD, PhD, FAASLD University Hospital, Málaga On behalf of the Spanish and LatinAmerican DILI Registries



Use of herbal medicines can be traced back as far as 2100 B.C. in ancient China and India

The first written reports by Caraka date back from 600 B.C. on ancient Indian medicine

Dioscórides a greek physician in I century wrote the most important book on Natural Medicine compilling the curative properties of more than 600 plants and herbs that remained a reference over 15 centuries



REFERENCE BOOK OF HOLISTIC AYURVEDIC MEDICINE



HDS: Agenda

- Current definitions
- Magnitude of the problem
- Which is the worldwide frequency of liver injury?
- Different phenotypes and clinical patterns at presentation
- Difficulties with diagnosis approach and causality assessment
- Future directions

HDS: *Herbal and Dietary Supplement*



HDS: Agenda


Current definitions

- Magnitude of the problem
- Which is the worldwide frequency of liver injury?
- Different phenotypes and clinical patterns at presentation
- Difficulties with diagnosis approach and causality assessment
- Future directions

HDS: *Herbal and Dietary Supplement*



Herbal and Dietary Supplements nomenclature



FINISHED HERBAL PRODUCTS



Current definitions

HILI: Herbs Induce Liver Injury

HDS: Herbal and Dietary Supplement

"abuse agents" or "hormonal compounds".



Herbal or botanical supplements, products such as vitamins, minerals, amminoacids, and proteins used as diet supplements and performance enhancing supplements (anabolic steroids)

Stricter definitions of HDS, standardization of herbal terminology and HDS categorization are needed



HDS: Agenda

- Current definitions
- Magnitude of the problem
- Which is the worldwide frequency of liver injury?
- Different phenotypes and clinical patterns at presentation
- Difficulties with diagnosis approach and causality assessment
- Future directions

HDS: *Herbal and Dietetic Supplement*



Magnitude of the problem


Worldwide growing use of HDS



Worldwide growing use of HDS


Main reasons to explain HDS success

- Cultural issue
- Security Reputation
- Self-diagnosis and self-medication
- Lack of specific regulatory control
- Easy internet purchase
- Disillusionment with traditional medicine



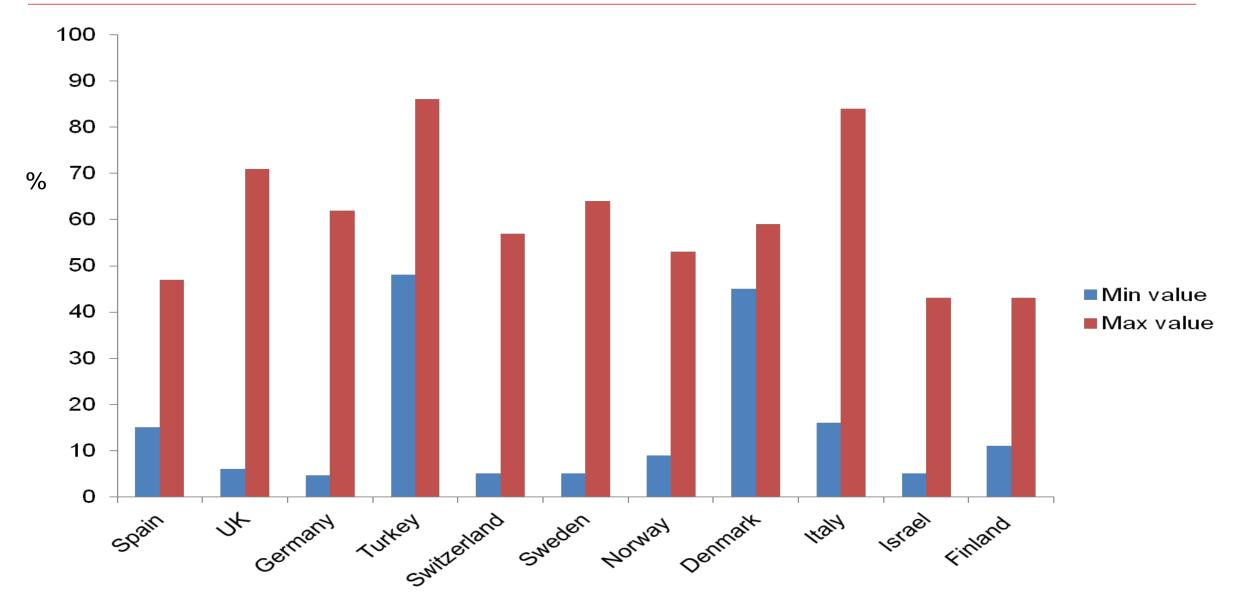






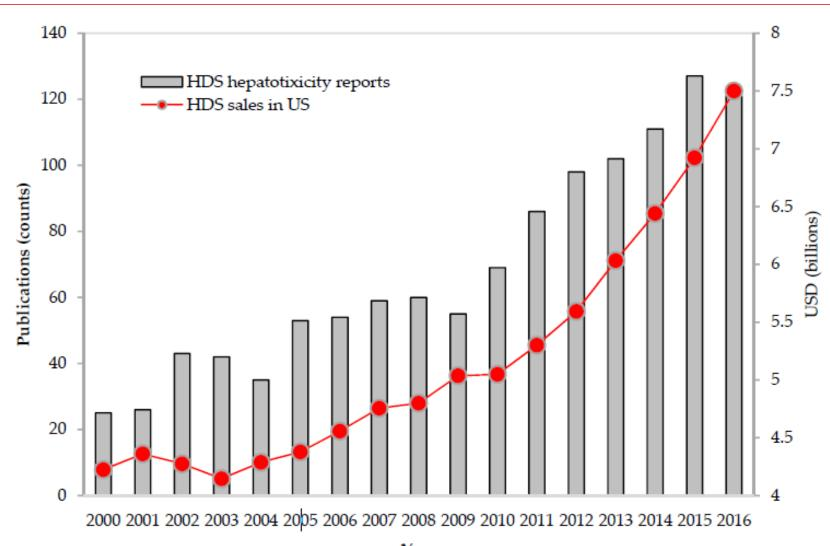


Prevalence of CAM use in Europe





Increase in herbal dietary supplement (HDS) sale and in publications reporting HDS hepatotoxicity.

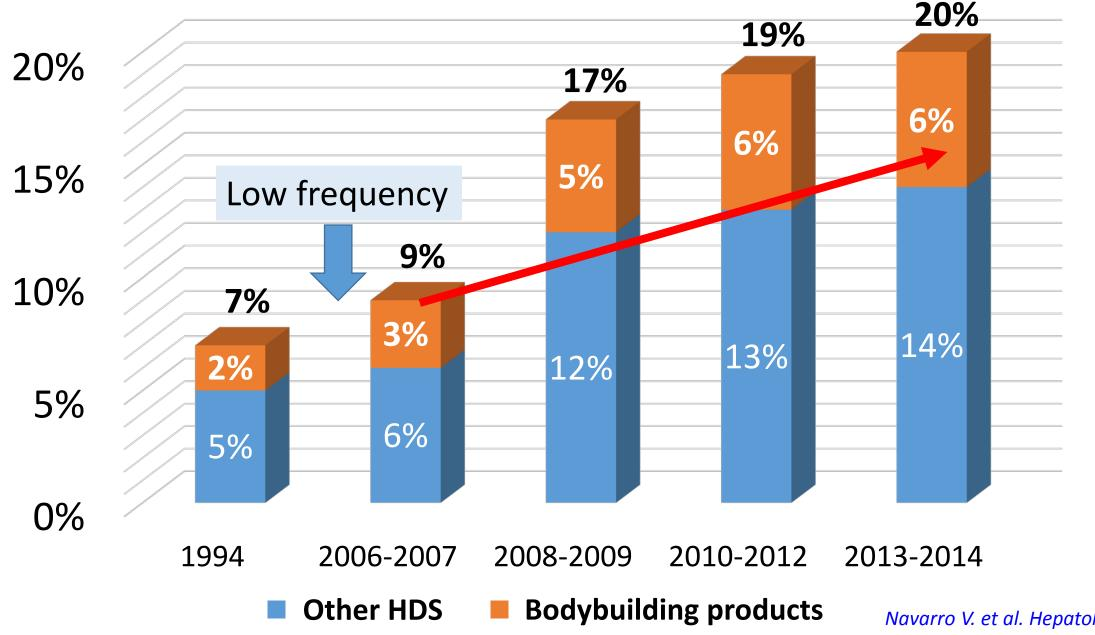


Lindstrom A. Herbal Gram 2014;103:52-56.

Nutrition Business Journal. Supplement Business Report 2015. New York: Penton; 2015.

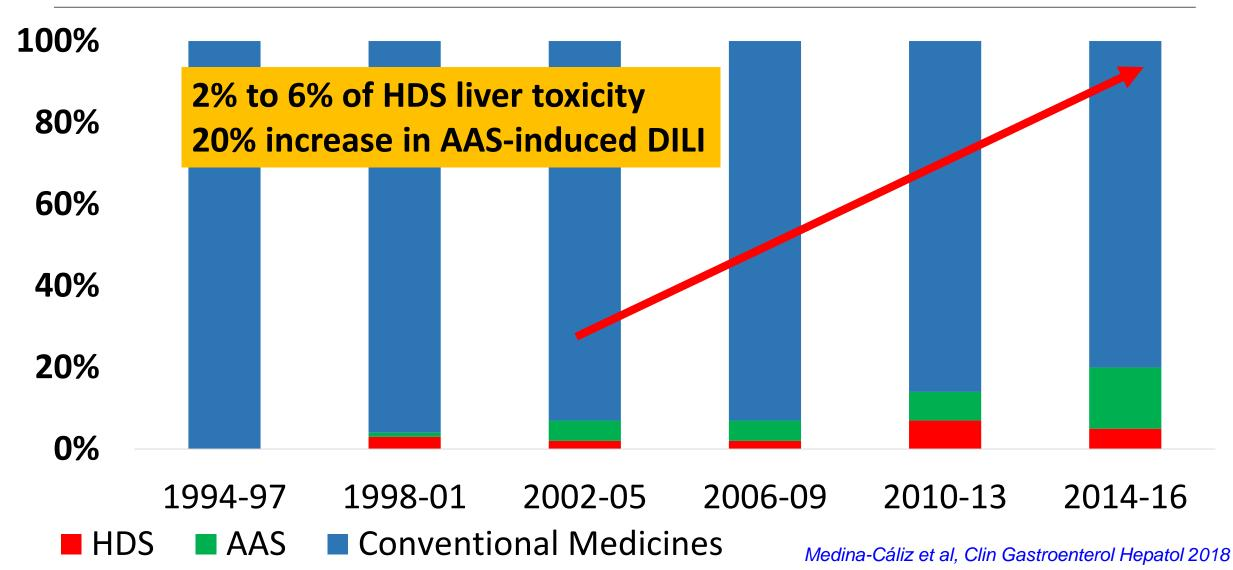


Magnitude of the problem: HDS hepatotoxicity





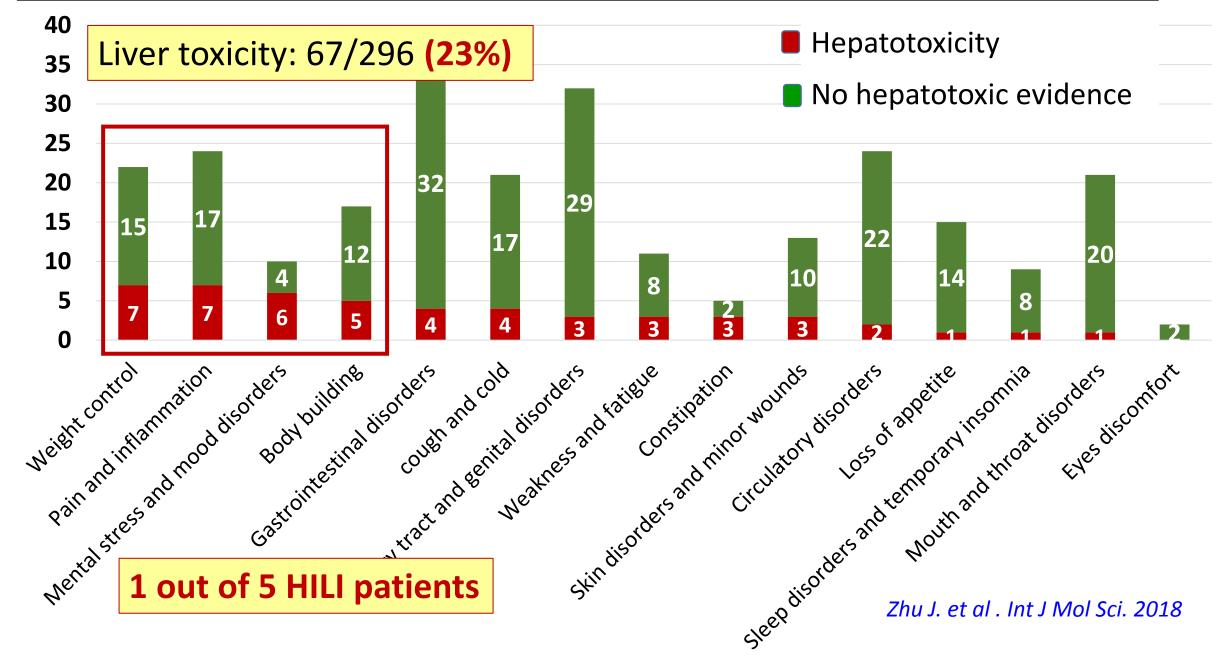
Secular trends in drug-induced liver injury cases enrolled in the Spanish DILI registry from 1994 to 2016



AAS: Anabolic Androgenic Steroids

Number of HDS Products

The distribution of human use of HDS with and without evidence of DILI





Magnitude of the problem

Worldwide growing use of HDS

Inadecuate regulations on natural remedies



The complex scenario of HDS regulations

- No requirement by FDA of HDS registration, leaving these products susceptible to inclusion of unlabeled ingredients *
- National authorities in Europe have clearer regulation rules

DIRECTIVE 2004/24/EC OF THE EUROPEAN PARLIAMENT AND THE COUNCIL provides the guidelines for the use of herbal medicines in Europe



Magnitude of the problem

Worldwide growing use of HDS

Inadecuate regulations of natural remedies

HDS are usually associated with severe liver damage

(Usnic Acid, OxyELITE Pro, and Hydroxycut received FDA warnings)







Acute Liver Failure

Not Only Drugs are affected by DILI

2016:
Pexidartinib
solithromycin
vadastuximab talirine

2017:
Telapristone
Daclizumab
Ulipristal

2018:
Iberogast®
Flupirtine
MDG009

2019:
Iclaprim
....

~3 Drugs with regulatory actions due to DILI per year

~1 market withdrawal per year due to DILI

Historic data from 1950s-2013: ~1 withdrawal due to DILI per year...

Onakpoya et al.; BMC Med. 2016; 14: 10.



IBEROGAST

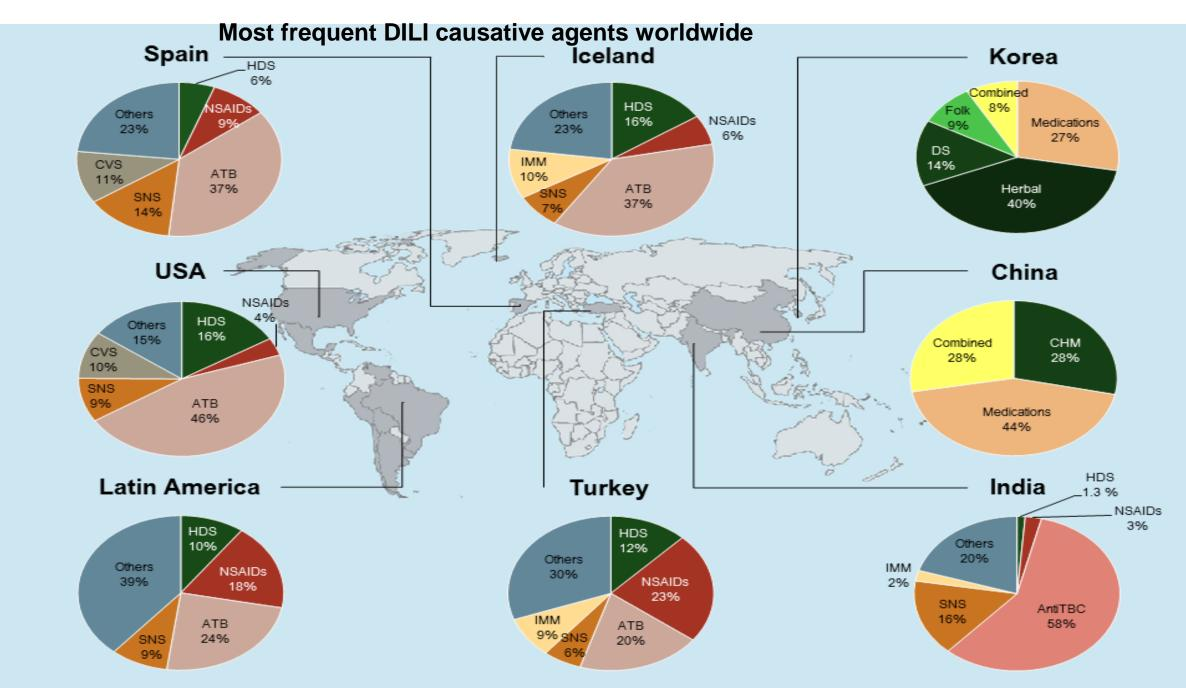




Talk about HDS in 20 minute: a challenging issue!

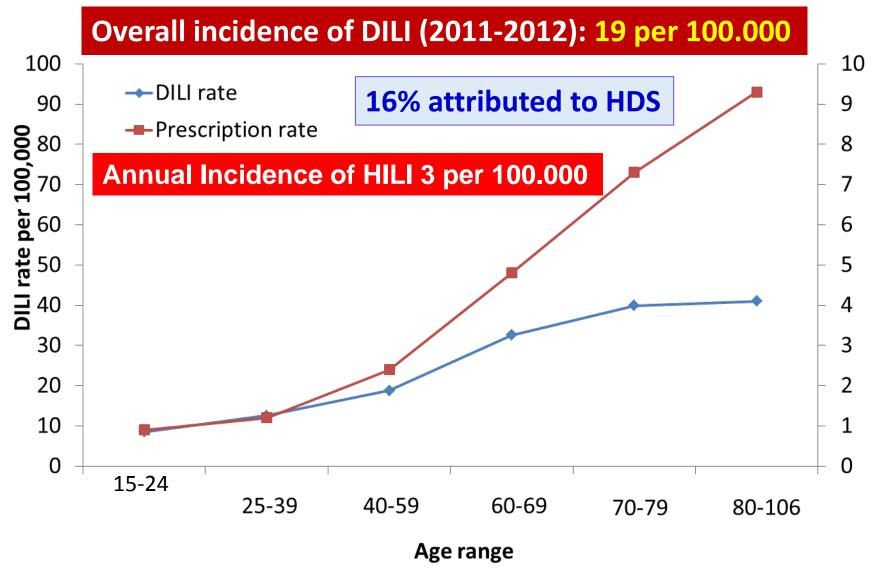
- Current definitions
- Magnitude of the problem
- Which is the worldwide frequency of liver injury?
- Different phenotypes and clinical patterns at presentation
- Difficulties with diagnosis approach and causality assessment
- Future directions

HDS: *Herbal and Dietary Supplement*





Epidemiology of drug-induced liver injury in Iceland n=251,860



Björnsson E. et al. Gastroenterology 2013; 144(7):1419-1425

Herbal and Dietary Supplement-Induced Liver Injuries in the Spanish DILI Registry



Inmaculada Medina-Caliz,* Miren Garcia-Cortes,* Andres Gonzalez-Jimenez,* Maria R. Cabello,* Mercedes Robles-Diaz,* Judith Sanabria-Cabrera,*,† Rocio Sanjuan-Jimenez,*,† Aida Ortega-Alonso,* Beatriz García-Muñoz,* Inmaculada Moreno,* Miguel Jimenez-Perez,§ M Carmen Fernandez, Pere Ginés,¶ Martin Prieto,# Isabel Conde,# Hacibe Hallal,** German Soriano,† Eva Roman,† Agustin Castiella,§ Encarnacion Blanco-Reina,* Maria R. Montes,* Marta Quiros-Cano,* Flores Martin-Reyes,* M. Isabel Lucena,*,† and Raul J. Andrade,* on behalf of the Spanish DILI Registry

- Twenty two year experience in the Spanish DILI Registry
- Trends in HDS-induced liver injury
- Characterization of the phenotype and severity



HDS associated with liver injury in the Spanish DILI Registry (n=32)

Camellia sinensis	8
Herbalife products	6
Rhamnus pursiana	2
Valeriana officinalis	2
Phyto soya®	2
Ginkgo Max® <i>(Ginkgo biloba)</i>	1
Isoflavones	1
Equisetum arvense	1
Cassia angustifolia	1
Chitosan®	1
Coutarea latiflora (Copalchi)	1
Glycyrrhiza glabra	1
Aesculus hippocastanum	1
Chelidonium majus	1
Serenoa repens	1
Thevetia Peruviana	1
Trim Fast®	Medii 1



ALF(n=1)

Self-limited acute hepatitis (n=6)

Medina –Caliz I. et al. Clin Gastroenterol Hepatol 2018



SCIENTIFIC OPINION

ADOPTED: 14 March 2018

doi: 10.2903/j.efsa.2018.5239

Scientific opinion on the safety of green tea catechins

EFSA Panel on Food Additives and Nutrient Sources added to Food (ANS), Maged Younes, Peter Aggett, Fernando Aguilar, Riccardo Crebelli, Birgit Dusemund, Metka Filipič, Maria Jose Frutos, Pierre Galtier, David Gott, Ursula Gundert-Remy, Claude Lambré, Jean-Charles Leblanc, Inger Therese Lillegaard, Peter Moldeus, Alicja Mortensen, Agneta Oskarsson, Ivan Stankovic, Ine Waalkens-Berendsen, Rudolf Antonius Woutersen, Raul J Andrade, Cristina Fortes, Pasquale Mosesso, Patrizia Restani, Davide Arcella, Fabiola Pizzo, Camilla Smeraldi and Matthew Wright

Abstract

The EFSA ANS Panel was asked to provide a scientific opinion on the safety of green tea catechins from dietary sources including preparations such as food supplements and infusions. Green tea is produced from the leaves of *Camellia sinensis* (L.) Kuntze, without fermentation, which prevents the oxidation of polyphenolic components. Most of the polyphenols in green tea are catechins. The Panel considered the possible association between the consumption of (-)-epigallocatechin-3-gallate (EGCG), the most relevant catechin in green tea, and hepatotoxicity. This scientific opinion is based on published scientific





HDS associated with liver injury in the SLatinAmerican DILI Registry (n=22)

Herbalife products®	5
Garcinia cambogia	3
Lipodex®	2
Centella asiatica	2
Camellia sinensis	2
Echinacea cases	1
Monascus prod Hills	1
Hydrox: Oorte	1
Echinacea Monascus prod Hill cases Hydroxic orteo Ginderenoba Plamus boldus	1
Pamus boldus	1
Equisetum arvense	1
Chitosan®	1
Kombucha tea	1
Pelargonium sidoides	1

Chronic hepatitis (n=2)

Self-limited acute hepatitis (n=3)



Journal of Hepatology 47 (2007) 521-526



www.elsevier.com/locate/jhep

Herbal does not mean innocuous: Ten cases of severe hepatotoxicity associated with dietary supplements from Herbalife® products[®]

Alain M. Schoepfer¹, Antoinette E Dominique Criblez⁵, Juerg Reichen

> ¹ University Hospital of Bern, ² University Hospital, Depa ³ Department of General Internal Medicine, ⁴ Kantonssp ⁵ Department of Gastroento ⁶ Department of Clinical Pharmacology, University ⁷ Department of Pathology, ⁸ Medical Offi

> > See Edite

Background/Aims: Herbal agents are popular and per cases of toxic bepatitis implicating Herbalife® product



Journal of Hepatology 47 (2007) 514-520

Journal of Hepatology

www.elsevier.com/locate/jhep

Association between consumption of Herbalife[®] nutritional supplements and acute hepatotoxicity[☆]

Eran Elinav¹, Galia Pinsker⁴, Rifaat Safadi¹, Orit Pappo², Michal Bromberg⁴, Emilia Anis⁴, Lital Keinan-Boker⁴, Efrat Broide⁵, Zvi Ackerman³, Dorit Nitzan Kaluski⁴, Boaz Lev⁴, Daniel Shouval^{1,*}

¹Liver Unit, Hadassah-Hebrew University Medical Center, Ein-Kerem, P.O. Box 12000, Jerusalem 91120, Israel
²Department of Pathology, Hadassah-Hebrew University Medical Center, Jerusalem, Israel
³Department of Medicine, Hadassah-Hebrew University Medical Center, Jerusalem, Israel
⁴Ministry of Health, Israel
⁵Institute of Gastroenterology, Assaf Harofeh Medical Center, Zerifin, Israel

See Editorial, pages 444 446

Background/Aims: Nutritional supplements are frequently considered to be harmless but indiscriminate use of unlabelled ingredients may lead to significant adverse reactions.

Methods: In 2004, identification of four index cases of acute hepatitis associated with Herbalife[®] intake led to a ministry of health investigation in all Israeli hospitals. Twelve patients with acute idiopathic liver injury in association with consumption of Herbalife[®] products were investigated.

HERBALIFE

Cell Activator®

Mitochondrial and Nutrient Absorption Support*

Apoya la función mitocondrial la absorción de nutrientes*







DIETARY SUPPLEMENT SUPLEMENTO DIETÉTICO

60 CAPSULES | CÁPSULAS

Supplement Facts Datos del Suplemento

Serving Size • Porción: 1 capsule • cápsula Servings Per Container • Porciones por Envase: 60

Amount Per Serving - Cantidad	por Porción	% DV - % VD
Alpha Lipoic Acid • Ácido Alfa Lipoico	150 mg	t
Purified Aloe Vera Concentrate (Whole Leaf) • Concentrado Purificado de Sábila (Hoja Entera)	52 mg	t
Shiitake Mushroom • Hongo de Shiitake	15 mg	t
Pomegranate Rind Extract • Extracto de Cáscara de Granada	11 mg	t
Rhodiola Root Extract • Extracto de Raiz de Rhodiola	10 mg	t
Pine Bark Extract (Pycnogenol®) • Extracto de Corteza de Pino (Pycnogenol®)	2 mg	t
Resveratrol • Resveratrol	0.9 mg	t

† Daily Value (DV) not established • Valor Diario (VD) no establecido

OTHER INGREDIENTS: Microcrystalline Cellulose, Gelatin, Potassium Otrate, Silicon Dioxide and Magnesium Stearate.

OTROS INGREDIENTES: Celulosa Microcristalina, Gelatina, Citrato de Potasio, Dióxido de Silicio y Estearato de Magnesio.

Formula 3 Cell Activator® is formulated with alpha-lipoic acid, which helps regenerate antioxidant activity within the cells. It also has aloe vera, which may support the body's absorption of micronutrients.* *Glutathione and vitamin C.

RECOMMENDED USE: Take one capsule twice a day with shakes or meals. Herbalife Also Recommends; Use with Formula 1 shake and Formula 2 Multivitamin Complex, to complete the Herbalife® Core Cellular Nutrition program.

30-day money-back guarantee. This exclusively formulated product is only available through Herbalife Independent Distributors.

Pycnogenol® is a registered trademark of Horphag Research Ltd. protected by one or more of U.S. patents #5, 720, 956/#6, 372, 266 and other international patents.

Formula 3 Cell Activatoro está formulado con ácido alfa lipoico, que ayuda a regenerar la actividad antioxidante[‡] dentro de las células. También contiene sábila. la cual apova al cuerpo en la absorción de micronutrientes.*

[‡]Glutatión v vitamina C.

USO RECOMENDADO: Tome una cápsula dos veces al día con los batidos

Herbalife También Recomienda: Use con Fórmula 1 batido y Fórmula 2 Multivitamin Complex, para completar el programa básico Herbalife® de Nutrición Celular. Garantía de reembolso por 30 días. Este producto de formulación exclusiva solo está disponible a través de los Distribuidores Independientes de Herbalife. Pycnogenol® es una marca registrada de Horphag Research, Ltd. protegido por una o más de los patentes de EUA #5, 720, 956/#6, 372, 266 y otras patentes internacionales.

Formulated and distributed exclusively by • Formulado y distribuido exclusivamente por: HERBALIFE INTERNATIONAL OF AMERICA, INC., 800 W. Olympic Blvd., Suite 406, Los Angeles, CA 90015, USA Made in USA with US and imported ingredients. Hecho en EUA con ingredientes estadounidenses e importados

©2015 HERBALIFE

magnésicas de ácidos grasos),

semillas de apio en polvo (Apium

graveolens, 3 %), hojas de perejil

en polvo (Petroselinum crispum,

3 %), ácido L-ascórbico, hoja de

alfalfa en polvo (Medicago

sativa, 2 %), semillas de hinojo en

polvo (Foeniculum vulgare, 3 %),

recubrimiento de la tableta

[agentes de recubrimiento

(carboximetilcelulosa sódica),

dextrina, dextrosa, emulgente

(lecitina de soja)], raíz de regaliz

en polvo (Glycyrrhiza glabra, 1 %).

Consejos para alergias: para los

alérgenos, ver los ingredientes en



(I) HERBALIFE.

Thermo complete_®

Complemento alimenticio con vitamina C, té verde y yerba mate Alto contenido en vitamina C

Contiene cafeína. No recomendado para niños ni muieres embarazadas (164 mg / 2 tabletas)

Nº de lote y consumir preferentemente antes del: Ver base del envase

90 TABLETAS

CANTIDAD NETA: 78,9 q C

Thermo completee contiene vitamina C que contribuye al metabolismo energético normal y a la protección de las células frente al estrés oxidativo. También contiene una mezcia especialmente seleccionada de ingredientes botánicos incluyendo té verde y yerba mate.

USO RECOMENDADO: Tome una tableta dos veces al día, por la mañana y por la tarde. Conservar el producto bien cerrado y en lugar fresco y seco.

Garantifa de devolución de 30 días. Este producto, de formulación exclusiva, está disponible unicamente a través de Distribuidores independientes de Herbalite.

ADVERTENCIA: Se recomienda no superar la dosis diaria expresamente recomendada. Los complementos alimenticios están destinados a complementar la dieta y no deben utilizarse como sustitutivos de una dieta variada y un estilo de vida saludable. Mantener el producto fuera del alcance de los niños más pequeños. Las personas con hipertensión o problemas cardiovasculares, deben consultar a su médico antes de utilizar este producto.

cálcico, celulosa microcristalina), extracto de té verde (Camellia sinensis), almidón de maíz. extracto de cacao (Theobroma cacao, 9 %) extracto de yerba mate (llex paraguariensis) cafeína en polvo, canela en polvo

INGREDIENTES: Agentes de carga (carbonato

Información nutricional

Valores medios Por 2 tabletas % VRN*

Vitamina C 40 mg 50 %

Cafeína..... 143 mg

Extracto de té verde 300 mg

Extracto de yerba mate .. 150 mg

del cual: cafeína 9 mg

del cual: cafeína 12 mg

Valores de referencia de nutrientes

(Cinnamomum zevlanicum. 6 %) antiaglomerantes (dióxido de silicio, ácidos grasos, sodio carboximetilcelulosa. sales negrita.

Distribuido por: HERBALIFE INTERNATIONAL LUXEMBOURG S.à R.L.

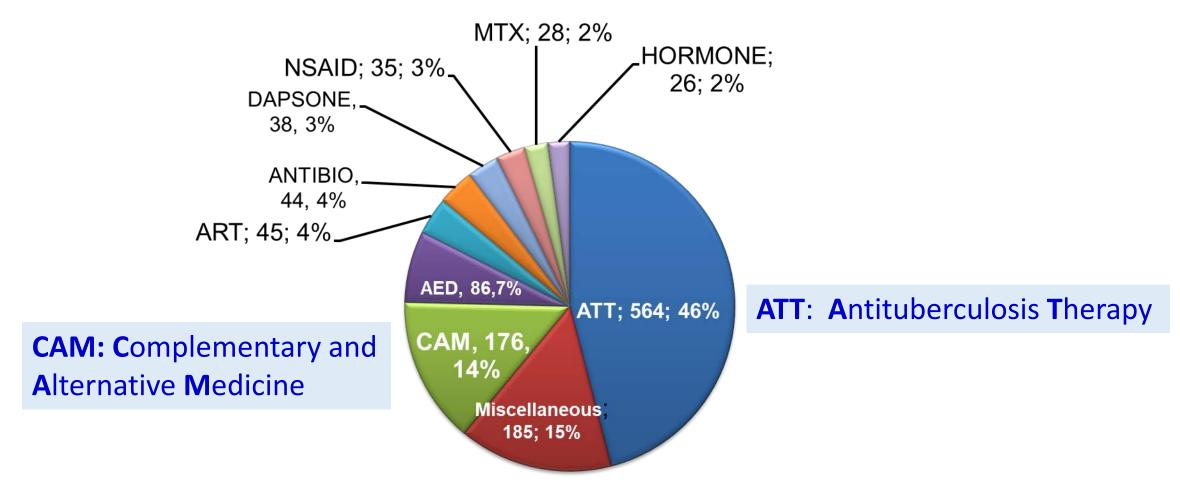
c/o HERBALIFE EUROPE LIMITED, The Atrium, 1 Harefield Road, Uxbridge, Middlesex UB8 1HB, U.K. Representante en España: HERBALIFE INTERNATIONAL ESPAÑA S.A., Calle Velázquez, nº 149, 28002, Madrid, España ©2015 HERBALIFE







INDILI Drugs Implicated (N=1227)



AED, anti-epileptic drugs; ART, antiretroviral treatment; MTX, methotrexate; NSAID, Nonsteroidal anti-inflammatory drugs



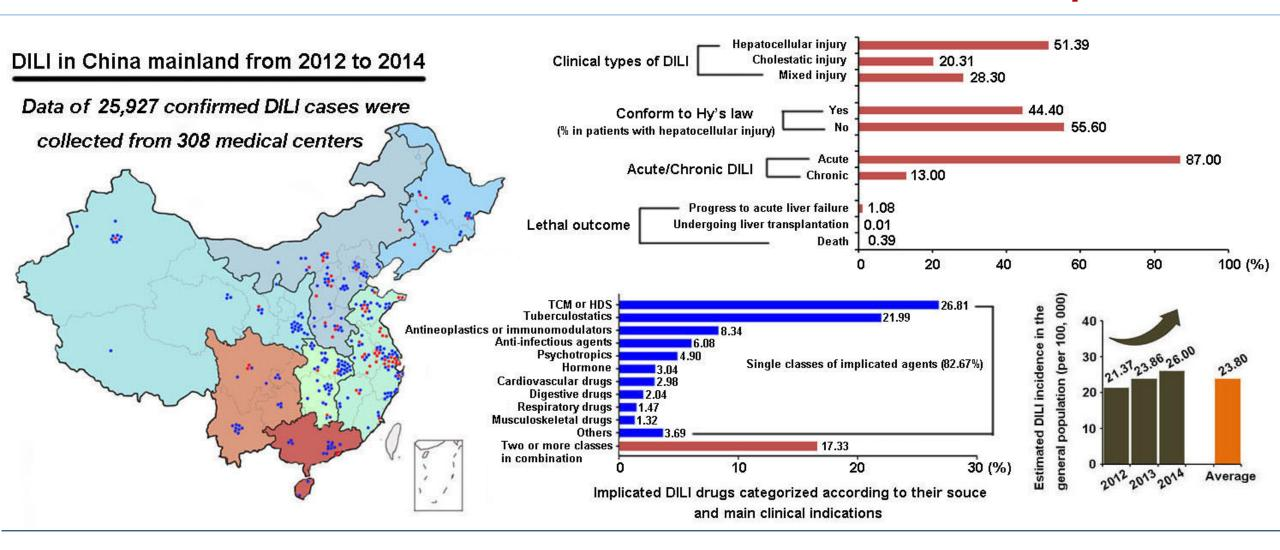
Traditional and complementary medicines as cause of DILI in Asia

Traditional medicines are often integrated into healthcare system in ASIA



Liv Int 2007;27:465. Kor J Hpatol 2004;10:125; Eur J Gastro Hepatol 2013;25:825; Hep Res 2009;39:427; JGH 2016;31:1476

DILI in China: almost 26.000 cases identified;





Talk about HDS in 20 minute: a challenging issue!

- Current definitions
- Magnitude of the problem
- Which is the worldwide frequency of liver injury?
- Different phenotypes and clinical patterns at presentation
- Difficulties with diagnosis approach and causality assessment
- Future directions

HDS: *Herbal and Dietetic Supplement*



HDS: different phenotypes and clinical pattern at presentation

- More frequent among young women, and associated with hepatocellular injury and high transaminase levels 1,2,3
- HDS-induced liver injury most commonly developed ALF and required liver transplant 1,2,3

^{1.} Navarro V. Hepatology 2017

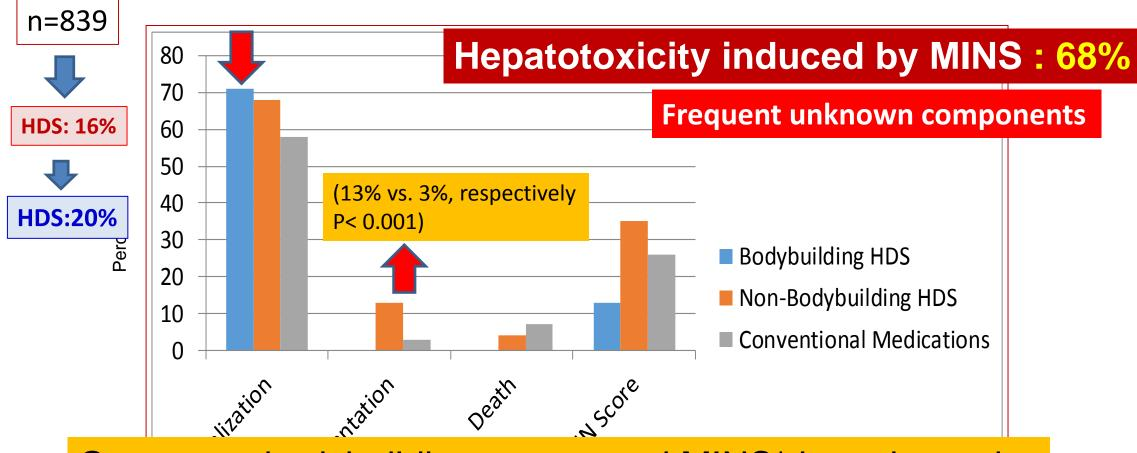
^{2.} Medina –Caliz I. et al. Clin Gastroenterol Hepatol 2018

^{3.} Hillman et al. Am J Gastroenterol. 2016 ;111: 958-965



Outcomes of HDS Associated Liver Injury

136 patients with HDS-induced liver injury (2003-2012)

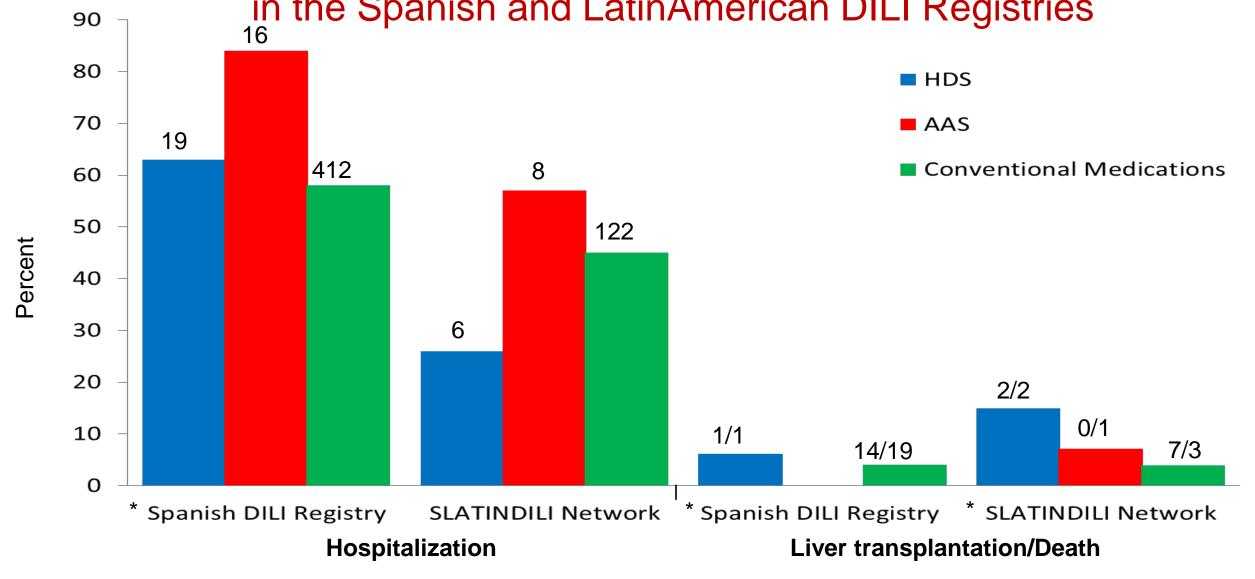


Green tea, bodybuilding agents and MINS* have been the most frequent culprits in DILIN network.

Navarro V. et al. Hepatology 2017



Outcomes of HDS-induced liver injury in the Spanish and LatinAmerican DILI Registries





HDS: Agenda

- Current definitions
- Magnitude of the problem
- Which is the worldwide frequency of liver injury?
- Different phenotypes and clinical patterns at presentation
- Difficulties with diagnosis approach and causality assessment
- Future directions

HDS: *Herbal and Dietetic Supplement*



How to Approach Diagnosis of HDS-Induced Liver Injury?

HDS may contain multiple and even undeclared ingredients

 Herbal terminology varies across countries, thus limiting identification of the active ingredient(s)

Physicians should obtain and save the product packaging





Lead, Mercury, and Arsenic in US- and Indian-Manufactured Ayurvedic Medicines Sold via the Internet

Robert B. Saper; Russell S. Phillips; Anusha Sehgal; et al. *JAMA*. 2008;300(8):915-923 (doi:10.1001/jama.300.8.915)

- One-fifth of Ayurvedic medicines purchased via the Internet contain detectable lead, mercury, or arsenic (19.5%-21.7%)
- 95% were sold by US Web sites and 75% claimed GMP (good manufacturing practise)

Slimming to the Death: Herbalife®-Associated Fatal Acute Liver Failure—Heavy Metals, Toxic Compounds, Bacterial Contaminants and Psychotropic Agents in Products Sold in India



Cyriac A. Philips *, Philip Augustine *, Sasidharan Rajesh *, Solomon K. John *, Gopakumar C. Valiathan *, Jos Mathew *, Sameer Phalke †, Kuruveetil L. Antony ‡

*The Liver Unit, The Cochin Gastroenterology Group, Emakulam Medical Centre, Kochi, Kerala 682028 India, [†]Medgenome Labs, Narayana Health City, Bommasandra, Bengaluru, Kamataka 560099 India and [‡]Envirodesigns Ecolabs, Eco Tower, Palarivattom, Kochi, Kerala 682025 India



Pro and cons of causality assessment in HILI

- RUCAM/CIOMS scale is challenging in the domain "previous hepatotoxicity potential".
- Serum biomarkers:
 - New assay to assess pyrrole-protein adduct 1
 - Detection of **autoantibodies*** in serum of patients with HILI induced by germander 2,3
- Chemical composition studies are very useful but not available yet in clinical practice

^{*} Antimicrosomal epoxide hydrolase autoantibodies

^{1.} Lin G. et al. J Hepatol 2011;54(04):666–673

^{2.} Larrey D. et al. Ann Intern Med 1992;117:129–132

^{3.} Larrey D. et al. J Hepatol 2011; 54: 599-601



HDS: Agenda

- Current definition and magnitude of the problem
- Whichis the worldwide frequency of liver injury?
- Potential mechanistic pathways
- Different phenotypes and clinical pattern at presentation
- Difficulties faced with diagnosis approach and causality assessment
- Future directions

HDS: *Herbal and Dietetic Supplement*



What we should improve in the future?

- Efforts should be made to achieve worldwide regulatory requirements
- Identifying the chemical composition of HDS is a key step in determining the responsible ingredients.
- Improved methods of causality assessment are needed.
- Pharmacogenetics studies are crucial to better known HILI risk

DOI: 10.1111/liv.14003

EDITORIAL



Herbal-induced liver injury: The price to pay for a healthier life?

See Article on Page 389

Liver toxicities related to the use of herbs and dietary supplements (HDS) are a growing health concern although this rising burden is less well acknowledged than the risk posed by conventional drugs. 1 In the current issue of Liver International, Wang et al² from China present their long-term experience with the hepatotoxicity induced by He Shou Wu (Polygonum multiflorum Thunb), an ancient anti-ageing Chinese herb claimed to have benefits on a number of conditions such alopecia and greying of hair, cancer, diabetes, atherosclerosis, sleep disorders and neurodegenerative diseases.

The potential of this herb to cause liver injury is well known. Indeed, Polygonum multiflorum was the major implicated Chinese herbal medicine in the largest series of drug-induced liver injury cases published to date from China, either as a single agent or as a preparation containing this compound.3

However, this and other studies did not go into details when reporting the hepatotoxicity of this herb. Thus, the study by Wang et al2 have the merit to compile consistent clinical and pathological data on 29 patients from a single centre over a 13-year period providing detailed information of the clinical presentation and outcome of liver injury induced by He Shou Wu. Hence, clinicians facing a new potential case will find this data very valuable. The majority of the patients (75%) were of female gender. The phenotype was consistently (100% of the cases) hepatocellular at presentation with markedly elevated levels of transaminases and total bilirubin. In addition, one patient was rechallenged with the product, one patient died of liver failure, and three had a chronic outcome. This characteristic presentation and outcome of Polygonum multiflorum-induced liver

no less than a 10% of the cases in DILI Registries, with female sex⁶ and Asian Race⁷ identified as independent risk factors that predict fulminant liver failure and death within 6 months after DILI onset respectively. Of note, the relative contribution of herbs and dietary supplements to the cases of toxic acute liver failure in the Acute Liver Failure study group experience has increased in the past decade from 12% to 20%.8 Most importantly, herbal and dietary supplement-induced acute liver failure has been shown to have a poorest prognosis than that of prescription medicines with higher transplantation rates (56% vs 32%) and only 17% spontaneous survival vs 34% of recovery in cases attributed to conventional drugs.9 Because herbal consumption is often overlooked, clinician's awareness of this specific HILI phenotype is important to enquire about consumption of herbal and dietary supplements and could help refine causality assessment methods. Indeed, the widely used RUCAM scale yielded lower scores when it was used to assess suspected herbal hepatotoxicity as compared to prescription medicines³ in part because RUCAM was developed specifically for drugs and one of the domains (information in the summary of product characteristics) does not apply to herbs. 1 The diagnostic approach for HILI is actually similar to that of DILI although more potential pitfalls need to be taken into account when herbs are suspected causes of liver injury (Figure 1).

The study by Wang et al² also highlights the issue of distinguish-

ing herbal (or drug)-induced liver injury f atitis (AIH); 26% of cases had high titre (ANA), and one patient required steroids iopathic) AIH and drug-induced AIH or ' injury remains an open unresolved quest duced" AIH is the absence of significant

Raúl J. Andrade 🕒

Unidad de Gestión Clínica de Aparato Digestivo, Instituto de Investigación Biomédica de Málaga-IBIMA, Centro de Investigación laboratory abnormalities. The differentia Biomédica en Red de Enfermedades Hepáticas y Digestivas CIBERehd. Hospital Universitario Virgen de la Victoria, Universidad de Málaga, Málaga, Spain DOI: 10.1111/liv.13939

DRUG-INDUCED LIVER INJURY



Clinicopathological features of He Shou Wu-induced liver injury: This ancient anti-aging therapy is not liver-friendly

Yan Wang¹ | Lan Wang¹ | Romil Saxena² | Aileen Wee³ | Ruiyuan Yang¹ | Qiuju Tian¹ | Jiping Zhang⁴ | Xinyan Zhao¹ | Jidong Jia¹

Correspondence: Xinyan Zhao, MD, PhD, Jidong Jia, MD, PhD, Liver Research Center, Beijing Friendship Hospital, Capital Medical University, Beijing Key Laboratory on Translational Medicine on Cirrhosis, National Clinical Research Center for Digestive Disease, 95 Yong An Road, Xi Cheng District, Beijing, China (zhao_xinyan@ccmu.edu.cn; jia_jd@ccmu.edu.cn).

Funding information

This work was supported by Beijing Health System Talents Plan (2013-3-069).

Handling Editor: Raul Andrade

Abstract

Background & Aims: Polygonum Multiflorum Thumb (PMT), an ancient anti-aging Chinese herb known traditionally as He Shou Wu, has side effects of liver toxicity. To determine the main clinical and pathological characteristics of liver toxicity induced by PMT and the clinical course after its cessation.

Methods: Data of patients, diagnosed as drug-induced liver injury and hospitalised in Beijing Friendship Hospital from August 2005 to August 2017, were retrospectively reviewed. Clinical, pathological data and outcome after cessation of He Shou Wu were obtained and analysed. Kruskal-Wallis and Chi-square (χ^2) tests were performed.

Results: Twenty-nine patients with He Shou Wu-induced liver injury were enrolled. The median age was 53 years (range 15-74) and 75.9% (22/29) were women. The most common symptom was jaundice (79.3%, 23/29). Of nine patients with liver biopsies, six showed acute cholestatic hepatitis, two acute, and one chronic hepatocel-Iular injury pattern. The latency, liver chemistries and outcomes were comparable between pure He Shou Wu (5 patients) and its compounds (24 patients). Twenty-five of 29 patients (86.2%) had normal serum alanine aminotransferase levels after 45 days (range: 10-138 days) and total bilirubin of 46 days (range: 0-551 days). One patient was rechallenged with He Shou Wu and two developed autoimmune features. One patient died of liver failure and three had chronic persistent liver injury.

Conclusions: The main clinicopathological injury pattern of He Shou Wu-induced liver injury is moderate to severe hepatitis with or without cholestasis. Most patients recover completely; however, chronic disease and death do occur.

KEYWORDS

clinical course, drug-induced liver injury, He Shou Wu, Polygonum Multiflorum Thumb

¹Liver Research Center, Beijing Friendship Hospital, Capital Medical University, Beijing Key Laboratory on Translational Medicine on Cirrhosis, National Clinical Research Center for Digestive Disease, Beijing, China

²Department of Pathology, Indiana University School of Medicine, Indianapolis,

³Department of Pathology, Yong Loo Lin School of Medicine, National University of Singapore, National University Hospital, Singapore, Singapore

⁴Department of Pathology, Guangzhou Kingmed Center for Clinical Laboratory, Guangzhou, China

Alternative Medicine — The Risks of Untested and Unregulated Remedies

"It is time for the scientific community to stop giving alternative medicine a free ride... There cannot be two kinds of medicine — conventional and alternative.

There is only medicine that has been adequately tested and medicine that has not, medicine that works and medicine that may or may not work.

Once a treatment has been tested rigorously, it no longer matters whether it was considered alternative at the outset. If it is found to be reasonably safe and effective, it will be accepted."





Acknowledgements

IBIMA, Spanish DILI Registry

- Andrés González-Jiménez
- Mercedes Robles-diaz
- •Inmaculada Medina-Caliz
- Mahmoud Slim
- Judith A. Sanabria
- •Camilla Stephens
- Maria Isabel Lucena
- •Raul J. Andrade

Duke University

Ayako Suzuki

FDA NCTR

•Minjun Chen

ORISE











